ITEM NO.	7a_Supp	
DATE OF		
MEETING _	January 24, 2012 .	

Airline Realignment Program

Commission Briefing for Seattle-Tacoma International Airport



Where a sustainable world is headed."

Agenda



- Purpose
- Airline Realignment Scope
- Airline Move Schedule

٠	Airline Realignment Estimated Costs	
	 Realignment Capital Projects \$ 	38.5 million
	 Expense Projects 	20-30 million
	Linked Capital Projects \$	120+ million
	Total Program: \$	178.5+ million

- Related Projects
- Cost Per Enplanement (CPE) Impacts

Purpose

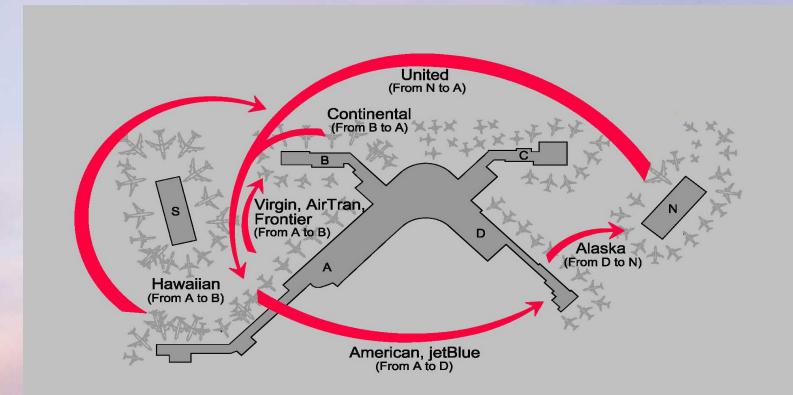


Accommodate merged airlines

- o Delta/Northwest
- Southwest/Air Tran
- United/Continental
- Consolidate airline operations for greater efficiency
 - Alaska Air Group focus on North Satellite and Concourse C
- Balance facility utilization
 - o Curbside
 - Main Terminal
 - Concourses and Gates
- Affected airlines
 - Air Tran, Frontier, jetBlue, Hawaiian, American, Virgin America, Continental, United, Alaska Air Group

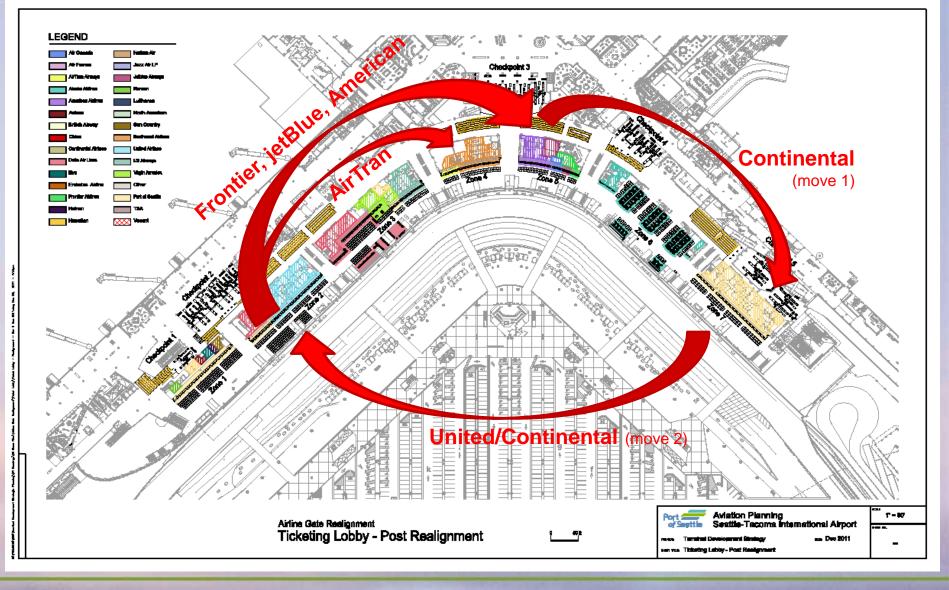
Airline Realignment Gate Moves





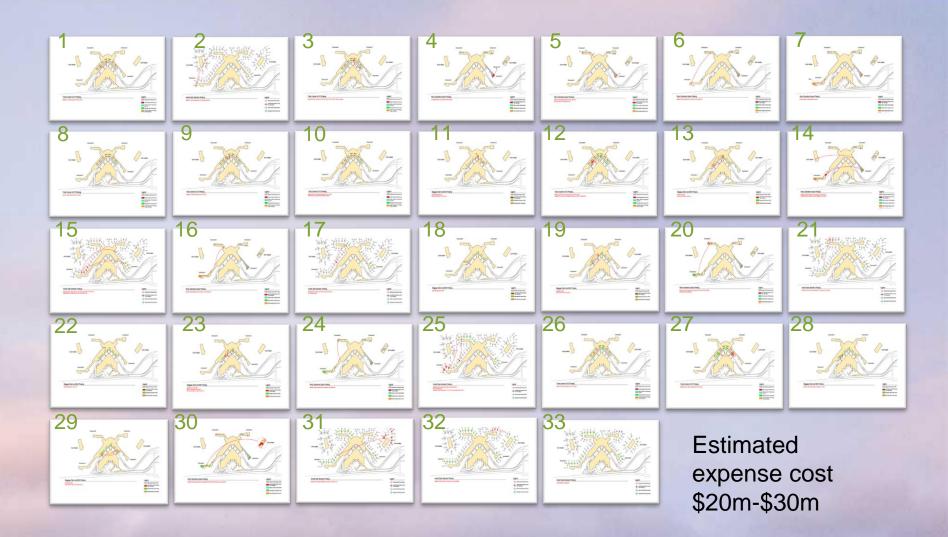
Airline Realignment Ticket Counter Moves





Tenant Improvement Phasing





Airline Move Schedule



Late 2011

- AirTran ticket counter and gate relocated Early 2012
- Continental ticket counter co-locates with United Early January 2013
- American, jetBlue, and Frontier relocate Mid January 2013
- Continental, Hawaiian, and Virgin gates relocate
 Late January 2013
- United gates and United/Continental ticket counter relocates
- North Satellite available for renovation March 2013
- United/Continental ticket offices relocate

Airline Realignment Costs



Capital		Last Date	Remaining	Est Date
Authorized Projects	Authorized Amt	<u>Authorized</u>	Amt to Auth	to Authorize
Concourse D Common Use Exp'n	\$ 4,250,000	Jan-25-11	0	N/A
Passenger Loading Bridges	\$ 6,700,000	Feb-22-11	\$ 8,150,000	March 2012
Baggage Modifications	\$ 5,335,000	Dec-06-11	0	N/A
Exterior Gate Improvements	\$ 3,112,000	Jan-24-11	0	N/A
Airport Signage	\$ 238,000	Jun-14-11	\$ 408,000	July 2012
Misc. Building Improvements	\$ 1,721,000	Dec-06-11	\$ 6,201,000	June 2012
CUSE at Ticket Counters, Gates	<u>\$ 484,000</u>	Jan-24-11	<u>\$ 1,887,000</u>	June 2012
Tota	al: \$21,840,000	Tota	l: \$16,646,000	

Estimated Total of Capital Authorizations and Remaining to Authorize: \$ 38,486,000

Expense (Preliminary Estimate)		Last Date	Remaining	Est Date
Authorized Projects	Authorized Amt	Authorized	Amt to Auth	to Authorize
Tenant Improvements	\$ 3,776,000	Dec-6-11	\$ 19,509,000	May 2012
Estimated Total of Expense Authorizations and Remaining to Authorize: \$23,285,000				

Related Projects



Linked Capital Projects

North Satellite Improvements including Seismic, HVAC, club structure Concourse C Improvements (escalators, stairs) Rehabilitate baggage handling systems (north satellite, Concourse D) North Checkpoint Reconfiguration (expansion/reconfiguration for efficiency) Estimate increase from \$70+ million to \$120+ million based on Alaska's 11/9/11 estimate

Future/Other Capital Projects

North Satellite Expansion Ticket counter reconfigurations (Zone 1, 2, and 3) Technology improvements

Cost Per Enplanement (CPE) Impacts



Terminal Realignment and Linked Project Costs	2012	2013	2014	2015
Capital Expenditure	25,375	39,647	90,000	-
Rate Base costs:				
Capital	-	1,505	3,762	10,520
O&M	8,200	14,085		
Total	8,200	15,590	3,762	10,520
CPE impact	0.49	0.92	0.22	0.59



Questions?